



PORTALIA INTERIOR DOORS



TABLE OF **CONTENTS**

	Introduction	4
	Portalia interior doors	6
	Characteristics	26

This document is not legally binding









Sliding option



Externally sliding option



Folding option



Variety of glasses



Variety of knobs

Portalia CPL interior doors are an integrated, top value-for-money proposal.

Always looking for the most innovative design, the final result highlights the stylish features combined with perfect appearance, creating an excellent point of reference to the space as a whole.

This visual result is characterised by the application of double, adjustable hinges with aluminum caps, for impeccable appearance and increased durability, while one of the main advantages is the synthetic latch bolt of the innovative lock, which eliminates the noise produced when shutting the door.







Palissandros Grey




Palissandros Blue












Palissandros White



Ice Oak









Olmo Cenere



Noce Alter





Wenge







Oak











Walnut wood



Cherrywood





Portalia





OPTION FOR CONSTRUCTIONS



Sliding option



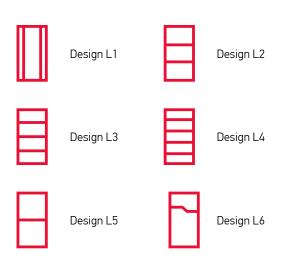
Externally sliding option



Folding option

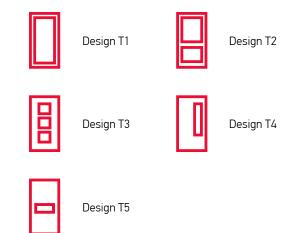
DECORATIVE DESIGN PORTALIA

Doors can be cut to the desired height




DESIGNS WITH GLASS PORTALIA

Doors can be cut to the desired height









CHARACTERISTICS PORTALIA TYPE A

The characteristics refer to the doors Palissandros Grey, Palissandros Blue, Palissandros white, Ice Oak, Noce Alter and Olmo Cenere.

Frame

Square made of blockboard, 40 mm thick. With Laminate HPL lining, 0.20 mm thick and rubber integrated to the casement.

Lock

AGB Lock, mod. Mediana or Polaris, in nickel and gold, for ultimate functionality and excellent style.

Thresholds

Square made of blockboard, 70 mm internally and 90 mm externally, for ultimate functionality and excellent style.

Sheet

45 mm thick tray, of white wood, wood-lined baseboard and paper honeycomb interior. Laminate Surface, 0.20 mm thick.

Hinges

The door consists of three double adjustable hinges that offer better support and adjustability to the door. Complemented by aluminum, nickel or gold caps.

CHARACTERISTICS PORTALIA TYPE B

The characteristics refer to the doors Wenge, Oak, Cherrywood and Walnut wood.

Frame

Round made of blockboard, 40 mm thick. With Laminate HPL lining, 0.20 mm thick and integrated rubber.

Lock

AGB Lock, mod. Mediana or Polaris, in nickel and gold, for ultimate functionality and excellent style.

Thresholds


Round made of blackboard and MDF for a better surface and with Laminate HPL lining, 0.20 mm thick.

Sheet

45 mm thick tray, of white wood, wood-lined baseboard and paper honeycomb interior. Laminate Surface, 0.20 mm thick.

Hinges

The door consists of three double adjustable hinges that offer better support and adjustability to the door. Complemented by aluminum, nickel or gold caps.



SPECIFICATIONS

PORTALIA

Dimensions from case to case

Height-Width in cm

214 - 68

214 - 73

214 - 78

214 - 83

214 - 88

214 - 93

Dimensions for common case

10cm

13cm

14,5cm

Dimensions for wide case

15 - 35cm



COLOUR RANGE **PORTALIA**



Palissandros Grey



Palissandros Blue



Palissandros White



Ice Oak



Olmo Cenere



Noce Alter



Wenge



0ak



Cherrywood



Walnut wood



THERMOPLASTIKI S.A.

Tel.: +30 2510 391 706 Fax.: +30 2510 391 087

Address: Amigdaleonas - Kavala

P.C.: **640 12**

Email: info@thermoplastiki.gr

f: thermoplastiki

website:

www.thermoplastiki.gr/en